Name:	Date:	

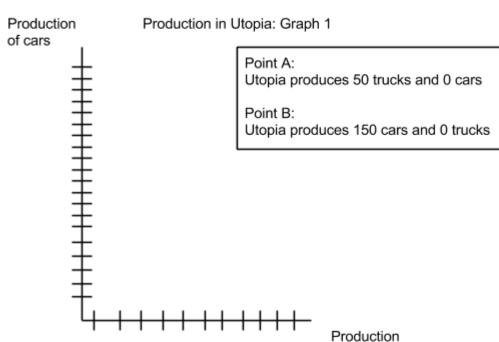
Activity 1

Creating Production Possibility Frontiers

Instructions: Using the data below, draw four production possibility frontiers. Assume that we are

of trucks

moving in units of *ten* for all four graphs.

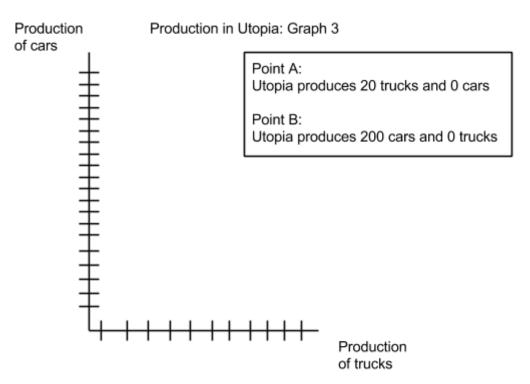


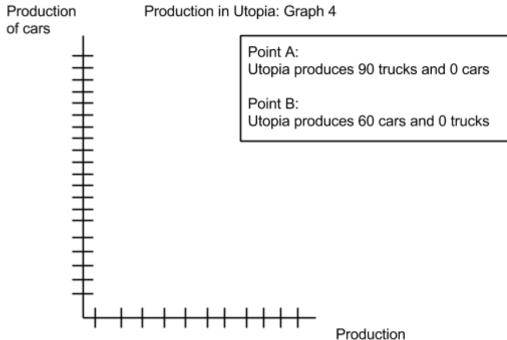
Production of cars

Point A:
Utopia produces 100 trucks and 0 cars
Point B:
Utopia produces 100 cars and 0 trucks

Production of trucks
© Council for Economic Education

Name: Date:





of trucks